C-CP-B-BRQ-SCCT Series

Quick Connect LED Canopy Light | Field Selectable CCT & Wattage Replaces up to 250W PSMH



INSTALLS IN A FLASH

Our cULus Listed C-Lite Quick Connect LED Canopy Light delivers up to 10,300 lumens and allows you to select between 3000K, 4000K, and 5000K color temperature options and 4 wattages per fixture. Enjoy a fast installation with an included quick-mount bracket.



PRODUCT SPECIFICATIONS

OVERVIEW

- Initial Delivered Lumens: Up to 10,300
- CRI: ≥ 70
- CCT: Field Selectable (3000K/4000K/5000K)
- Max. Input Power: 26W (S3L), 42W (S5L), 61W (S7L) and 83W (S10L)
- Dimmable: Yes
- Estimated L70 Lifetime @ 25° C: > 100,000 Hours

- Operating Temperature Range: -40°F to -104°F (-20°C to 40°C)
- Power Factor: ≥0.9 at full load
- Total Harmonic Distortion: < 20% at full load
- Limited Warranty: 5-Year*
- Replaces: 100W PSMH (S3L), 150W PSMH (S5L & S7L) and 250W PSMH (S10L)

FEATURES	RECOMMENDED USE	INPUT VOLTAGE
 FCC Part 15, Subpart B, Class A limits for conducted and radiated emissions Quick connect mount for easy install Choose between 4 wattages and 3 color temperatures per fixture 	Exterior CanopiesPerimeter LightingCommercial Lighting	• Universal (120V - 277V)

ORDERING INFORMATION

Example SKU: C-CP-B-BRQ-S10L-SCCT-DB

C-CP-B	BRQ			SCCT	
PRODUCT	STYLE	FIELD SELECTABLE WAT	TAGE/LUMEN PACKAGE*	FIELD SELECTABLE CCT	COLOR
C-CP-B	BRQ Bracket Canopy	\$3L 3350 Lumens (26W)** 3050 Lumens (23W) 2120 Lumens (16W) 1190 Lumens (9W)	S7L 7700 Lumens (61W)** 6850 Lumens (55W) 4620 Lumens (37W) 2380 Lumens (19W)	Warm White (3000K) Neutral White (4000K*) Cool White (5000K)	DB Dark Bronze WH White
		\$5L 5550 Lumens (42W)** 4770 Lumens (37W) 3220 Lumens (25W) 1810 Lumens (14W)	\$10L 10,300 Lumens (83W)** 8950 Lumens (72W) 6075 Lumens (49W) 3230 Lumens (26W)		

^{*} Lumen output at 4000K CCT. 3000K lumen multiplier is 0.90, and 5000K lumen multipler is 0.95.

CERTIFICATIONS:











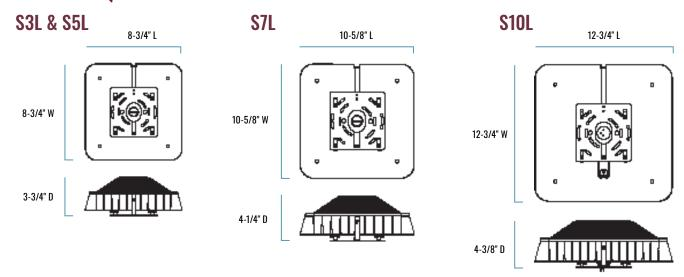






^{**} Default settings at time of shipping are highest product wattage and 4000K.

C-CP-B-BRQ-SCCT Series



SERIES OVERVIEW

DIMENSIONS	PRODUCT WEIGHT	MOUNTING HEIGHT	SPACING
C-CP-B-BRQ-S3L & S5L : 8-3/4" L x 8-3/4" W x 3-3/4" D	4 lbs. (\$3L) , 4.19 lbs. (\$5L)	10-15 feet	
C-CP-B-BRQ-S7L : 10-5/8" L x 10-5/8" W x 4-1/4" D	5.7 lbs.	15.05 ()	3 to 4 times the mounting height
C-CP-B-BRQ-S10L : 12-3/4" L x 12-3/4" W x 4-3/8" D	12.13 lbs.	15-25 feet 12.13 lbs.	

FIXTURE SPECIFICATIONS

HOUSING	UV-resistant powder coated die-cast aluminum housing; dark bronze or white finish				
LENS ASSEMBLY	UV-stabilized, high impact polycarbonate diffuser lens				
MOUNTING	Easy, user-friendly installation with included quick mount bracket directly mounts to a 3-1/2" octagonal, 4" square or 4" octagonal junction box				

LUMINAIRE AND ELECTRICAL PERFORMANCE

OPERATING TEMPERATURE RANGE	ESTIMATED L ₇₀ LIFETIME @ 25°C (77°F)	POWER FACTOR	TOTAL HARMONIC DISTORTION	DIMMABLE
-40°F to 104°F (-40°C to 40°C)	> 100,000 Hours	> 0.9 at full load	< 20% at full load	Yes, 0-10V

0111	DISTRIBUTION	BUG	SYSTEM		CURRENT DI	RAW (AMPS)	
SKU		RATINGS*	WATTS	120V	208V	240V	277V
C-CP-B-BRQ-S3L-SCCT-DB		B1-U2-G1	26W	0.20	0.12	0.10	0.09
C-CP-B-BRQ-S3L-SCCT-WH	Type V – Circular, All around 360° coverage	B1-U2-G1	26W	0.20	0.12	0.10	0.09
C-CP-B-BRQ-S5L-SCCT-DB		B2-U3-G1	42W	0.33	0.19	0.17	0.14
C-CP-B-BRQ-S5L-SCCT-WH		B2-U3-G1	42W	0.33	0.19	0.17	0.14
C-CP-B-BRQ-S7L-SCCT-DB		B3-U3-G2	61W	0.48	0.28	0.24	0.21
C-CP-B-BRQ-S7L-SCCT-WH		B3-U3-G2	61W	0.48	0.28	0.24	0.21
C-CP-B-BRQ-S10L-SCCT-DB		B3-U3-G2	83W	0.65	0.38	0.33	0.28
C-CP-B-BRQ-S10L-SCCT-WH		B3-U3-G2	83W	0.65	0.38	0.33	0.28

^{*} For more information on the IES BUG (Backlight-Uplight-Glare) Rating visit: $https://www.ies.org/wp-content/uploads/2017/03/TM-15-11BUGRatingsAddendum.pdf.\ Valid with no tilt.$

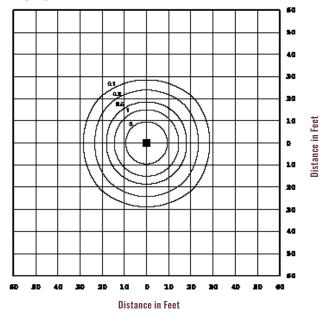


C-CP-B-BRQ-SCCT Series

ISO PLOT CHART

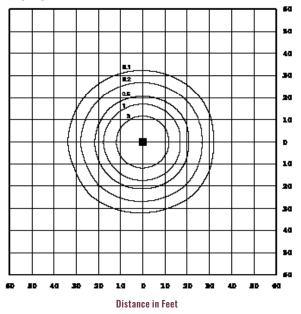
C-CP-B-BRQ-3L (4000K)

Mounting Height: 10'



C-CP-B-BRQ-5L (4000K)

Mounting Height: 10'

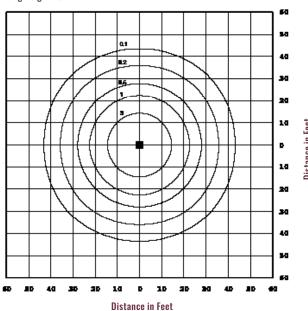


Distance in Feet

Distance in Feet

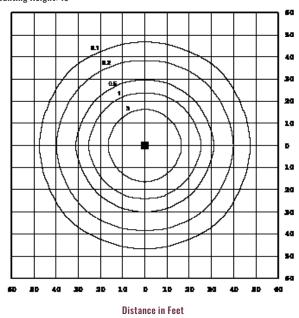
C-CP-B-BRQ-7L (4000K)

Mounting Height: 15'



C-CP-B-BRQ-10L (4000K)

Mounting Height: 15'



Note: All published photometric testing performed to IES LM-79 standards. Fixture photometry was completed on a single representative fixture. Foot candle levels are noted inside graph.

WARRANTY AND CERTIFICATIONS

WARRANTY	cULus LISTED	DLC
5-Year Limited*	Wet Locations	3L & 5L: Premium, 5.1
5-Year Lillineu	WAST FOCUTIONS	7L & 10L: Standard

© 2022 Cree Lighting, A company of IDEAL INDUSTRIES. All rights reserved. For informational purposes only. Content is subject to change. Patent www.creelighting.com/patents. C-Lite and the C-Lite logo are registered trademarks of Cree Lighting. The UL logo is a registered trademark of UL LLC. The DLC QPL logo and the DLC QPL Premium logo are registered trademarks of Northeast Efficiency Partnerships, Inc.

